# **ECOWEEK**

No. 19-13, 29 March 2019

# **Eurozone growth: Some hopeful signs**

■After last week's poor flash PMIs, data published this week show a mixed picture ■The European Commission's Economic Sentiment Index continues to decline in a large number of countries and for the eurozone as a whole as well ■IFO data for Germany show an improvement in the overall climate though manufacturing continues to go down. INSEE data for France show a stabilisation or even some modest improvement ■All in all there are some hopeful signs but it would be premature to conclude that the growth slowdown is about to end. April data will be particularly important.

After the cold shower of last week's flash purchasing managers' indices, this week's flood of data releases in the eurozone for the month of March was eagerly awaited. When news has been disappointing for months in a row, impatience for some hopeful signs grows disproportionally: it's a matter of concluding that the (long) soft patch is over or that time has come to throw in the towel.

Based on the IFO surveys this week, the picture in Germany remains very mixed. The overall business climate improved after six successive declines, although the situation in manufacturing weakened further. Companies felt again more uncertain. Export expectations weakened considerably albeit with considerable differences between sectors (weakness in the automobile and metals industries, an upbeat picture in the chemicals and electrical industries). Another indicator published this week, the IFO employment barometer, showed deterioration in manufacturing whereas services continue to recruit. In France on the other hand, things are stabilising or even improving slightly. That is the message from the latest INSEE data: the business climate in general and the labour market environment showed some improvement. The services and the construction sector were stable and manufacturing was virtually stable. Consumer sentiment has picked up. All in all, this paints a picture of a stabilisation of the environment in France, something which was confirmed by the European Commission's Economic Sentiment Index (ESI), a weighted average of confidence in industry (40%), services (30%), retail trade (5%), the construction sector (5%) and confidence of consumers (20%). The French ESI has essentially been moving sideways since last December whereas Belgium and, this month, Spain have seen some improvement. Data for several other countries continue to weaken (Germany, Italy, Austria, Portugal, Finland) and this also applies for the eurozone as a whole.

The fact that the slowdown is broad-based is also illustrated by the fact that since the start of the year, about 80% of eurozone countries have seen a decline in sentiment in manufacturing and close to 70% in services. Consumer confidence and the sentiment in retail trade and construction are more resilient with respectively 58%, 63% and 53% of countries seeing a weakening. A broad-based slowdown makes it more likely that it becomes self-reinforcing because of spillovers between countries and sectors. It looks as if the April data will be even more eagerly awaited than those for March.

ECONOMIC SENTIMENT INDEX (CHANGE IN % SINCE DECEMBER 2017)										
	Eurozone	Belgium	Germany	Spain	France	Italy	Netherlands	Austria	Portugal	Finland
September	-3.6%	0.7%	-2.2%	-3.9%	-7.7%	-3.7%	-2.3%	-5.3%	-2.1%	-3.6%
October	-4.2%	-2.1%	-3.1%	-2.3%	-8.9%	-4.4%	-3.6%	-5.4%	-3.5%	-7.8%
November	-4.4%	-2.3%	-2.8%	-2.3%	-8.2%	-5.5%	-3.8%	-7.4%	-2.7%	-8.4%
December	-6.2%	-5.3%	-4.6%	-5.1%	-10.9%	-6.3%	-3.8%	-9.4%	-2.0%	-10.7%
January	-7.2%	-6.7%	-5.3%	-5.0%	-10.1%	-7.5%	-7.5%	-11.3%	-2.4%	-10.2%
February	-7.2%	-4.8%	-5.4%	-5.0%	-10.6%	-8.9%	-4.8%	-11.0%	-3.3%	-11.1%
March	-7.9%	-4.8%	-7.0%	-2.9%	-10.5%	-9.1%	-6.0%	-12.3%	-5.5%	-12.7%

Source: European Commission, BNP Paribas

p. 2

Markets Overview

p. 3

Pulse

p. 4

**Economic scenario** 

William De Vijlder



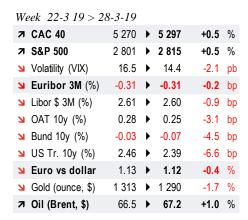
**ECONOMIC RESEARCH DEPARTMENT** 

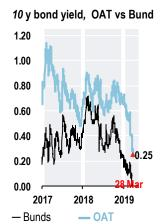


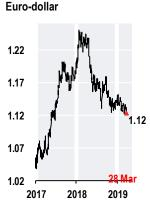
The bank for a changing world

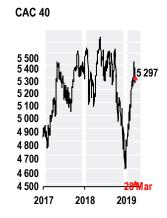
# **Markets overview**

### The essentials





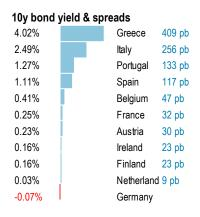




# Money & Bond Markets

Interest Rates	higl	nest' 19	lowest' 19		
€ECB	0.00	0.00	at 01/01	0.00	at 01/01
Eonia	-0.37	-0.36	at 01/01	-0.37	at 26/02
Euribor 3M	-0.31	-0.31	at 24/01	-0.31	at 28/03
Euribor 12M	-0.11	-0.11	at 06/02	-0.12	at 02/01
\$ FED	2.50	2.50	at 01/01	2.50	at 01/01
Libor 3M	2.60	2.81	at 01/01	2.59	at 12/03
Libor 12M	2.68	3.04	at 21/01	2.68	at 27/03
£ BoE	0.75	0.75	at 01/01	0.75	at 01/01
Libor 3M	0.84	0.93	at 29/01	0.83	at 22/03
Libor 12M	1.06	1.19	at 11/01	1.06	at 22/03
At 28-3-19	_				•



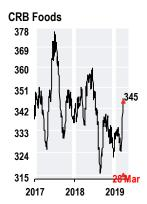


## Commodities

Spot price in o	low	2019(€)			
Oil, Brent	67.2	53.1	at	01/01	+28.7%
Gold (ounce)	1 290	1 281	at	21/01	+2.5%
Metals, LMEX	3 016	2 730	at	03/01	+9.5%
Copper (ton)	6 360	5 714	at	03/01	+8.8%
CRB Foods	345	324	at	07/03	+8.3%
w heat (ton)	181	168	at	11/03	-6.4%
Corn (ton)	137	131	at	11/03	+2.6%
At 28-3-19			•	Va	riations







# Exchange Rates

1€ =		high	est' 19	low	est'	19	2019
USD	1.12	1.15	at 10/01	1.12	at	11/03	-1.7%
GBP	0.86	0.90	at 03/01	0.85	at	14/03	-4.3%
CHF	1.12	1.14	at 05/02	1.12	at	28/03	-0.8%
JPY	124.21	127.43	at 01/03	122.54	at	03/01	-1.0%
AUD	1.59	1.63	at 03/01	1.57	at	31/01	-2.2%
CNY	7.56	7.87	at 09/01	7.53	at	07/03	-3.7%
BRL	4.46	4.46	at 28/03	4.18	at	31/01	+0.6%
RUB	73.03	79.30	at 01/01	72.45	at	21/03	-7.9%
INR	77.69	82.00	at 04/02	77.51	at	27/03	-2.6%
4t 28-	3-19					Var	iations

# Equity indices

	Index	high	est	' 19	low	est'	19	2019	2019(€)
CAC 40	5 297	5 426	at	19/03	4 611	at	03/01	+12.0%	+12.0%
S&P500	2 815	2 855	at	21/03	2 448	at	03/01	+12.3%	+14.3%
DAX	11 428	11 788	at	19/03	10 417	at	03/01	+8.2%	+8.2%
Nikkei	21 034	21 822	at	04/03	19 562	at	04/01	+5.1%	+6.1%
China*	82	84	at	19/03	68	at	03/01	+15.9%	+17.8%
India*	592	594	at	20/03	530	at	19/02	+5.2%	+8.1%
Brazil*	2 017	2 304	at	04/02	1 944	at	01/01	+6.3%	+5.6%
Russia*	645	661	at	21/03	572	at	01/01	+6.5%	+14.6%
At 28-3-19	9						•	Va	riations



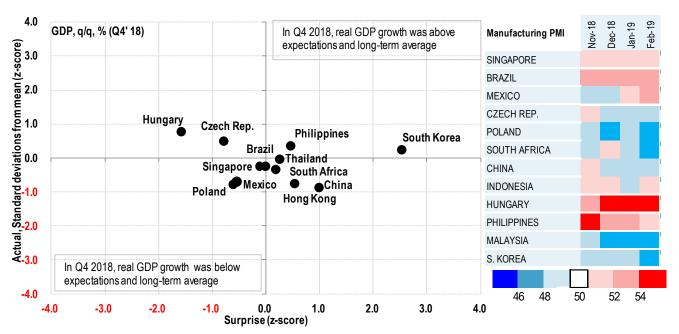
\* MSCI index



# **Pulse**

## South Korea: Expected slowdown in 2019

In South Korea, real GDP growth reached 3.1% in Q4 18, driven by the set of supportive measures implemented by the government. Real GDP growth should slow in the first quarter of 2019: the direct effect of US-China trade tensions would be limited (as intermediate goods destined for the US but exported via China account for a small proportion of its total exports), but the indirect effects could be significant for Korea's export sector, particularly semiconductors. All in all, we expect real GDP growth to slow to 2.5% in 2019 (after 3.1% in 2018).



Source: Bloomberg, Markit, BNP Paribas

## Indicators preview

Next week is purchasing managers week with the Markit PMIs (manufacturing and composite) in several countries as well as the ISM manufacturing and non-manufacturing in the US. More important than ever after the very poor data for the month of March will be the non-farm payroll numbers in the US. Another big negative surprise would undoubtedly cause a reassessment of the near term economic outlook. Also worth noting are US retail sales and the Tankan survey in Japan.

Date	Country/Region	Event	Period	Surv(M)	Prior
04/01/19	Japan	Tankan Large Manufacturing Index	1Q	13	19
04/01/19	France	Markit France Manufacturing PMI	Mar.		49.8
04/01/19	Eurozone	Markit Eurozone Manufacturing PMI	Mar.		47.6
04/01/19	Eurozone	Unemployment Rate	Feb.		7.8%
04/01/19	United States	Retail Sales Control Group	Feb.	0.2%	1.1%
04/01/19	United States	ISM Manufacturing	Mar.	54.4	54.2
04/02/19	United States	Durable Goods Orders	Feb.	-1.1%	0.3%
04/03/19	France	Markit France Composite PMI	Mar.		48.7
04/03/19	Eurozone	Markit Eurozone Composite PMI	Mar.		51.3
04/03/19	United States	ISM Non-Manufacturing Index	Mar.	58.0	59.7
04/05/19	United States	Change in Nonfarm Payrolls	Mar.	175000	20000

Source: Bloomberg, BNP Paribas



# **Economic scenario**

#### **UNITED STATES**

- Growth is expected to slow to 2.3% this year. Trade war uncertainty acts as a drag, the housing market is softening, corporate investment should slow, as well as exports in reaction to the past strengthening of the dollar against a broad range of currencies.
- Core inflation remains well under control and has eased a bit.
- Following the dovish message from the January FOMC meeting, markets are pricing in a policy easing in the course of 2020.

#### **CHINA**

- Economic growth continues to slow, with an export outlook severely darkened by US tariff hikes.
- The central bank is easing liquidity and credit conditions, though the reduction in financial-instability risks via regulatory tightening should remain a priority. Fiscal policy has also turned expansionary through increased infrastructure spending and a rising number of household/corporate tax cuts.
- In the short term, private domestic demand should be affected by the knock-on effect of weakening exports and the continued moderation in the property market. Fiscal measures should support consumer spending.

#### **EUROZONE**

- The slowdown is becoming increasingly evident, especially in the German economy, which has suffered from one-off factors but also from a slowdown of exports to China. Capacity constraints also play a role. Business climate in the manufacturing sector continues to decline. Italy has now entered a technical recession with quarterly growth negative in the third and fourth quarter of 2018.
- Inflation is now expected to decrease following the past drop in the oil price, while core CPI is hardly moving. The activity slowdown also implies that the pick-up in core inflation should be slower than expected until recently. We do not expect the ECB to move rates this year (see below).

#### **FRANCE**

Growth is slowing although the economy should show some resilience. Households' consumption should get a boost from the tax cuts and the jobs recovery but inflation reduces purchasing power gains. Business investment dynamics remain favourable. The global backdrop is less supportive. A slight rise in core inflation is appearing but remains to be confirmed.

#### INTEREST RATES AND FX RATES

- In the US, the Fed has announced to be patient before deciding on any change in its policy. We expect key rates to stay on hold. We have changed the forecast for 10 year treasury yields and now expect a yield of 2.80% by mid-year and 2.70% at the end of the year.
- As the ECB confirmed that key rates won't change this year, the forecast for 10 year Bund yields and now expect a yield of 0.30% by mid-year and 0.40% at the end of the year.
- No change expected in Japan.
- The prospect of a narrowing bond yield differential between the US and the eurozone should cause a strengthening of the euro, all the more so considering it is still below its long-term fair value (around 1.34).

	GDP Growth			Inflation			
%	2018	2019	2020 e	2018	2019 e	2020 e	
Advanced	2.2	1.5	1.3	2.0	1.4	1.6	
United-States	2.9	2.3	1.8	2.4	1.7	2.0	
Japan	0.8	0.2	0.3	1.0	0.5	0.5	
United-Kingdom	1.4	1.1	1.5	2.5	2.0	1.9	
Euro Area	1.8	0.9	1.0	1.8	1.2	1.4	
Germany	1.4	0.7	0.9	1.9	1.4	1.7	
France	1.5	1.2	1.2	2.1	1.2	1.7	
Italy	0.8	0.0	0.5	1.3	0.9	1.2	
Spain	2.5	2.1	1.7	1.7	1.0	1.4	
Emerging	5.9	5.8	5.8	2.6	2.5	2.8	
China	6.6	6.2	6.0	2.1	1.6	2.0	
India	7.4	7.6	7.8	3.4	3.3	4.1	
Brazil	1.1	2.0	3.0	3.7	3.8	3.6	
Russia	1.7	1.5	1.8	2.8	5.1	4.1	

Source: BNP Paribas Group Economic Research (e: Estimates & forecasts)

Intere	est rates, %	2019						
End of	period	Q1e	Q2e	Q3e	Q4e	2018	2019e	2020e
US	Fed Funds	2.50	2.50	2.50	2.50	2.50	2.50	2.50
	Libor 3m \$	2.60	2.60	2.60	2.60	2.81	2.60	2.50
	T-Notes 10y	2.80	2.80	2.75	2.70	2.69	2.70	2.50
Ezone	ECB Refi	0.00	0.00	0.00	0.00	0.00	0.00	0.00
	Euribor 3m	-0.30	-0.30	-0.30	-0.30	-0.31	-0.30	-0.30
	Bund 10y	0.20	0.30	0.30	0.30	0.25	0.30	0.40
	OAT 10y	0.65	0.65	0.65	0.60	0.71	0.60	0.70
UK	Base rate	0.75	1.00	1.00	1.25	0.75	1.25	1.25
	Gilts 10y	1.70	1.85	2.00	2.10	1.27	2.10	2.10
Japan	BoJ Rate	-0.10	-0.10	-0.10	-0.10	-0.07	-0.10	-0.20
	JGB 10y	0.00	-0.03	-0.05	-0.05	0.00	-0.05	-0.20

Source: BNP Paribas GlobalM arkets (e: Forecasts)

Exch	ange Rates	2019						
End of	period	Q1e	Q2e	Q3e	Q4e	2018	2019e	2020e
USD	EUR/USD	1.15	1.17	1.18	1.20	1.14	1.20	1.25
	USD/JPY	110	108	105	100	110	100	90
	GBP / USD	1.35	1.38	1.40	1.45	1.27	1.45	1.51
	USD / CHF	0.99	0.97	0.97	0.97	0.99	0.97	0.93
EUR	EUR / GBP	0.85	0.85	0.84	0.83	0.90	0.83	0.83
	EUR / CHF	1.14	1.14	1.15	1.16	1.13	1.16	1.16
	EUR/JPY	127	126	124	120	125	120	113

Source : BNP Paribas GlobalMarkets (e: Forecasts)



# **GROUP ECONOMIC RESEARCH**

William De Vijlder Chief Economist	+33 1 55 77 47 31	william.devijlder@bnpparibas.com
ADVANCED ECONOMIES AND STATISTICS		
Jean-Luc Proutat Head – United States, United Kingdom	+33 1 58 16 73 32	jeanluc.proutat@bnpparibas.com
Hélène Baudchon France – Labour markets	+33 1 58 16 03 63	helene.baudchon@bnpparibas.com
Louis Boisset European Central Bank watch, Euro area global view, Japan	+33 1 57 43 02 91	louis.boisset@bnpparibas.com
Frédérique Cerisier Euro area (European gouvernance and public finances), Spain, Portugal	+33 1 43 16 95 52	frederique.cerisier@bnpparibas.com
Catherine Stephan Nordic countries – World trade – Education, health, social conditions	+33 1 55 77 71 89	catherine.stephan@bnpparibas.com
Raymond Van Der Putten Germany, Netherlands, Austria, Switzerland – Energy, climate – Long-term projections	+33 1 42 98 53 99	raymond.vanderputten@bnpparibas.com
Tarik Rharrab Statistics	+33 1 43 16 95 56	tarik.rharrab@bnpparibas.com
BANKING ECONOMICS		
Laurent Quignon Head	+33 1 42 98 56 54	laurent.quignon@bnpparibas.com
Laure Baquero	+ 33 1 43 16 95 50	laure.baquero@bnpparibas.com
Céline Choulet	+33 1 43 16 95 54	celine.choulet@bnpparibas.com
Thomas Humblot	+ 33 1 40 14 30 77	thomas.humblot@bnpparibas.com
EMERGING ECONOMIES AND COUNTRY RISK		
François Faure Head	+33 1 42 98 79 82	francois.faure@bnpparibas.com
Christine Peltier Deputy Head – Greater China, Vietnam, other North Asian countries, South Africa	+33 1 42 98 56 27	christine.peltier@bnpparibas.com
Stéphane Alby Africa (French-speaking countries)	+33 1 42 98 02 04	stephane.alby@bnpparibas.com
Sylvain Bellefontaine Turkey, Ukraine, Central European countries	+33 1 42 98 26 77	sylvain.bellefontaine@bnpparibas.com
Sara Confalonieri Africa (Portuguese & English-speaking countries)	+33 1 42 98 43 86	sara.confalonieri@bnpparibas.com
Pascal Devaux Middle East, Balkan countries	+33 1 43 16 95 51	pascal.devaux@bnpparibas.com
<b>Hélène Drouot</b> Korea, Thailand, Philippines, Mexico, Andean countries	+33 1 42 98 33 00	helene.drouot@bnpparibas.com
Salim Hammad Latin America	+33 1 42 98 74 26	salim.hammad@bnpparibas.com
Johanna Melka India, South Asia, Russia, Kazakhstan, CIS	+33 1 58 16 05 84	johanna.melka@bnpparibas.com
CONTACT MEDIA		
Michel Bernardini	+33 1 42 98 05 71	michel.bernardini@bnpparibas.com



# **OUR PUBLICATIONS**



# **CONJONCTURE**

Structural or in news flow, two issues analysed in depth



# **EMERGING**

Analyses and forecasts for a selection of emerging economies



# **PERSPECTIVES**

Analyses and forecasts for the main countries, emerging or developed



# **ECOFLASH**

Data releases, major economic events. Our detailed views...



# **ECOWEEK**

Weekly economic news and much more...



In this monthly web TV, our economists make sense of economic news



POUR RECEVOIR NOS PUBLICATIONS

**VOUS POUVEZ VOUS ABONNER SUR** 

NOTRE SITE ONGLET ABONNEMENT

http://economic-research.bnpparibas.com

NOUS SUIVRE SUR LINKEDIN https://www.linkedin.com/showcase/bnp aribas-economic-research/ **OU TWITTER** 

https://twitter.com/EtudesEco\_BNPF

# **ECOTY WEEK**

What is the main event this week? The answer is in your two minutes of economy

The information and opinions contained in this report have been obtained from, or are based on, public sources believed to be reliable, but no representation or warranty, express or implied, is made that such information is accurate, complete or up to date and it should not be relied upon as such. This report does not constitute an offer or solicitation to buy or sell any securities or other investment. It does not constitute investment advice, nor financial research or analysis. Information and opinions contained in the report are not to be relied upon as authoritative or taken in substitution for the exercise of judgement by any recipient; they are subject to change without notice and not intended to provide the sole basis of judgement by any recipient; they are subject to change without notice and not intended to provide the sole basis of my evaluation of the instruments discussed herein. Any reference to past performance should not be taken as an indication of future performance. To the fullest extent permitted by law, no BNP Paribas group company accepts any liability what soever (indigin in egilgence) for any direct or consequential loss arising from any use of or reliance on material contained in this report. All estimates and opinions included in this report are made as of the date of this report. Unless otherwise indicated in this report there is no intention to update this report. BNP Paribas SN and its affiliates (collectively "BNP Paribas") may make a market in, or may, as principal or agent, but or sell-securities of any issuer or person mentioned in this report or derivatives thereon. BNP Paribas may have a financial interestin any issuer or person mentioned in this report, including a long or short points in their securities and/or options, futures or other derivative instruments based thereon. Prices, yields and other similar information included in this report. BNP Paribas may be concluded in this report. BNP Paribas may seement with the last 12 months for any person mentioned in this report. B The information and opinions contained in this report have been obtained from, or are based on, public sources believed to be to any person mentioned in this report. Any person mentioned in this report may have been provided with sections of this report prior to its publication in order to verify its factual accuracy.

BNP Paribas is incorporated in France with limited liability. Registered Office 16 Boulevard des Italiens, 75009 Paris. This report was produced by a BNP Paribas group company. This report is for the use of intended recipients and may not be reproduced (in whole or in part) or delivered or transmitted to any other person without the prior written consent of BNP Paribas. By accepting this document you agree to be bound by the foregoing limitations.

Certain countries within the European Economic Area

This report has been approved for publication in the United Kingdom by BNP Paribas London Branch. BNP Paribas London Branch. BNP Paribas London Branch is authorised and supervised by the Autorité de Contrôle Prudentiel and authorised and subject to limited regulation by the Financial Services Authority. Details of the extent of our authorisation and regulation by the Financial Services Authority are available from us on request.

This report has been approved for publication in France by BNP Paribas SA, BNP Paribas SA is incorporated in France with Limited Liability and is authorised by the Autorité de Contrôle Prudentiel (ACP) and regulated by the Autorité des Marchés Financiers (AMF). Its head office is 16, boulevard des Italiens 75009 Paris, France.

This report is being distributed in Germany either by BNP Paribas London Branch or by BNP Paribas Niederlassung Frankfurt agn Main, a branch of BNP Paribas S.A. whose head office is in Paris, France. BNP Paribas S.A. — Niederlassung Frankfurt am Main, Europa Allea 12, 60327 Frankfurt is suthorised and supervised by the Autorité de Contrôle Prudentiel and it is authorised and subject to limited regulation by the Bundesanstalt für Finanzdienstleistungsaufsicht (BaFin).

and subject to limited regulation by the Bundesanstart typer inanzolensuersumgsaurscent (parent).

United States: This report is being distributed to US persons by BNP Paribas Securities Corp., or by a subsidiary or affiliate of BNP Paribas that is not registered as a US broker-dealer. BNP Paribas Securities Corp., a subsidiary of BNP Paribas, is a broker-dealer registered with the U.S. Securities and Exchange Commission and a member of the Financial Industry Regulatory. Authority and other principal exchanges. BNP Paribas Securities Corp., accepts responsibility for the content of a report prepared by another non-U.S. affiliate only when distributed to U.S. persons by BNP Paribas Securities Corp.

prepared by another non-U.S. affiliate only when distributed to U.S. persons by BNP Paribas Securities Corp. Japan: This report is being distributed in Japan by BNP Paribas Securities (Japan) Limited or by a subsidiary or affiliate of BNP Paribas not registered as a financial instruments firm in Japan, to certain financial institutions defined by article 17-3, item 1 of the Financial Instruments and Exchange Law Enforcement Order. BNP Paribas Securities (Japan) Limited is a financial instruments firm registered according to the Financial Instruments and Exchange Law of Japan and a member of the Japan Securities Dealers Association and the Financial Futures Association of Japan. BNP Paribas Securities (Japan) Limited accepts responsibility for the content of a report prepared by another non-Japan affiliate only when distributed to Japanese based firms by BNP Paribas Securities (Japan) Limited. Some of the foreign securities stated on this report are not disclosed according to the Financial Instruments and Exchange Law of Japan.

Hong Kong: This report is being distributed in Hong Kong by BNP Paribas Hong Kong Branch, a branch of BNP Paribas whose head office is in Paris, France. BNP Paribas Hong Kong Branch is registered as a Licensed Bankunder the Banking Ordinance and regulated by the Hong Kong Monetary Authority. BNP Paribas Hong Kong Branch is also a Registered Institution regulated by the Securities and Futures Commission for the conduct of Regulated Activity Types 1, 4 and 6 under the Securities and

Some or all the information reported in this document may already have been published on

https://globalmarkets.bnpparibas.com @ BNP Parihas (2015). All rights reserved.

> © BNP Paribas (2015). All rights reserved. Prepared by Economic Research - BNP PARIBAS

Registered Office: 16 boulevard des Italiens - 75009 PARIS

Tel: +33 (0) 1.42.98.12.34 - Internet:

www.group.bnpparibas.com

Publisher: Jean Lemierre. Editor: William De Vijlder

