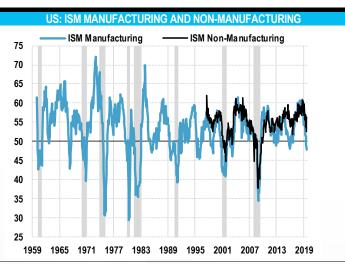
# **ECOWEEK**

No. 19-36, 04 October 2019

# US: from big growth scare to relief

■The manufacturing purchasing managers' index of the Institute for Supply Management (ISM) has continued its decline in September, reaching 47.8%. The non-manufacturing ISM has registered a big drop of 3.8 percentage points and is now at 52.6% — a very low print for a non-recessionary period ■Against this background, bond yields have declined significantly reflecting increasing worries about recession risk, rising expectations about additional Fed easing and a greater flight to safe havens ■The labour market data for September however brought some relief. Nevertheless, we expect the Fed to continue to cut rates.

How many pieces of bad news does it take to become convinced that the cyclical environment has definitely changed? Difficult question to answer but what is clear is that a big growth scare has developed this week. Typically, it manifests itself through a drop in US treasury yields, as investors — faced with poor economic data — flee to safety. This pretty well summarises this week's experience. It started with the Institute for Supply Management's purchasing managers' index for the manufacturing sector which, for the month of September, dropped 1.3 percentage points to 47.8 percent. This puts the index firmly in recession territory as far as the manufacturing sector is concerned. The new export orders index declined 2.3 percentage points to reach a very low 41 percent reminding us that the slowdown taking place in the rest of the world is increasingly impacting the US. Until recently, one could argue that the services sector was quite resilient but the 3.8 percentage points decline in the non-manufacturing ISM index forces us to reassess this belief. The index is now at 52.6 percent which—as shown in the chart—is quite low, outside of recession periods. In combination with the very weak manufacturing ISM, this points towards a clear slowdown in GDP growth. Corporate investment is the weaker link here, given its sensitivity to uncertainty about where the economy is headed, and of course to worries about how the confrontation with China on trade will evolve. For the household sector, the labour market plays a key role in shaping confidence and expectations about the evolution of income. Household consumption is a key variable for growth, given its weight in GDP (70%) but also considering the



Source: Institute for Supply Management, BNP Paribas

pressure on exports and the subdued outlook for corporate investment. Against this background, the labour market report provided some welcome relief to the market and observers as 136.000 jobs were added in September and the unemployment rate declined to 3.5 % from 3.7%. Nevertheless, we think that the US economy will continue to slow in the coming quarters, forcing the Fed to cut rates further

William De Vijlder

p. 2

p. 3

p. 4

Markets Overview

Pulse & Calendar

**Economic scenario** 



**ECONOMIC RESEARCH DEPARTMENT** 



The bank for a changing world



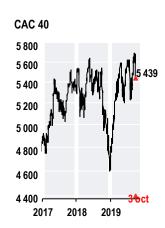
# **Markets overview**

## The essentials

0-19				
5 641	•	5 439	-3.6	%
2 962	•	2 911	-1.7	%
17.2	•	19.1	+1.9	pb
-0.41	•	-0.43	-1.3	bp
2.10	•	2.06	-4.2	bp
-0.27	•	-0.29	-1.3	bp
-0.58	•	-0.58	-0.7	bp
1.67	١	1.54	-13.8	bp
1.09	•	1.10	+0.3	%
1 492	١	1 510	+1.2	%
62.4	•	57.4	-8.0	%
	5 641 2 962 17.2 -0.41 2.10 -0.27 -0.58 1.67 1.09	5 641	5 641	5 641





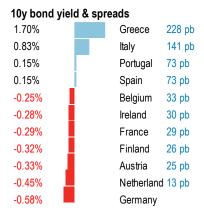


# Money & Bond Markets

Interest Rates		high	nest' 19	lowest' 19		
€ECB	0.00	0.00	at 01/01	0.00	at 01/01	
Eonia	-0.47	-0.25	at 07/06	-0.47	at 03/10	
Euribor 3M	-0.43	-0.31	at 24/01	-0.45	at 03/09	
Euribor 12M	-0.33	-0.11	at 06/02	-0.40	at 21/08	
\$ FED	2.00	2.50	at 01/01	2.00	at 19/09	
Libor 3M	2.06	2.81	at 01/01	2.06	at 02/10	
Libor 12M	1.96	3.04	at 21/01	1.89	at 05/09	
£ BoE	0.75	0.75	at 01/01	0.75	at 01/01	
Libor 3M	0.77	0.93	at 29/01	0.75	at 29/08	
Libor 12M	0.91	1.19	at 11/01	0.81	at 03/09	

At 3-10-19

#### Yield (%) highest' 19 lowest' 19 € AVG 5-7y -0.23 0.68 at 09/01 -0.36 at 03/09 Bund 2y -0.78 -0.53 at 05/03 -0.92 at 02/09 Bund 10y 0.25 at 01/01 -0.72 at 28/08 OAT 10y 0.73 at 08/01 -0.44 at 28/08 Corp. BBB 2.15 at 08/01 0.64 at 30/08 \$ Treas. 2y 2.62 at 18/01 1.39 Treas. 10y 2.78 at 18/01 1.46 Corp. BBB 4.65 at 01/01 3.15 at 04/09 £ Treas. 2y **0.37** 0.83 at 27/02 0.32 at 03/09 Treas. 10y 0.48 1.35 at 18/01 0.33 at 03/09 At 3-10-19



## Commodities

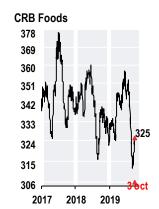
Spot price in o	low	est	2019(€)				
Oil, Brent	57.4	53.1	at	01/01	+12.4%		
Gold (ounce)	1 510	1 268	at	02/05	+22.6%		
Metals, LMEX	2 774	2 718	at	07/08	+3.1%		
Copper (ton)	5 628	5 585	at	03/09	-1.5%		
CRB Foods	325	312	at	11/09	+4.4%		
w heat (ton)	174	166	at	30/08	-8.2%		
Corn (ton)	148	128	at	24/04	+13.1%		
At 3-10-19 Variations							



1€ =		high	highest' 19 lowest' 19			19	2019
USD	1.10	1.15	at 10/01	1.09	at	30/09	-3.9%
GBP	0.89	0.93	at 12/08	0.85	at	14/03	-1.3%
CHF	1.10	1.14	at 23/04	1.08	at	04/09	-2.8%
JPY	117.19	127.43	at 01/03	116.08	at	03/09	-6.6%
AUD	1.63	1.66	at 07/08	1.57	at	18/04	+0.3%
CNY	7.84	7.96	at 27/08	7.51	at	25/04	-0.1%
BRL	4.50	4.63	at 27/08	4.18	at	31/01	+1.5%
RUB	71.68	79.30	at 01/01	70.22	at	24/09	-9.6%
INR	77.85	82.00	at 04/02	76.37	at	01/08	-2.5%
4t 3-1	0-19					Var	iations







# Equity indices

	Index	high	est	' 19	low	est'	19	2019	2019(€)
CAC 40	5 439	5 691	at	20/09	4 611	at	03/01	+15.0%	+15.0%
S&P500	2 911	3 026	at	26/07	2 448	at	03/01	+16.1%	+20.8%
DAX	11 925	12 630	at	04/07	10 417	at	03/01	+12.9%	+12.9%
Nikkei	21 342	22 308	at	25/04	19 562	at	04/01	+6.6%	+14.1%
China*	75	86	at	09/04	68	at	03/01	+6.2%	+10.2%
India*	555	612	at	03/06	526	at	22/08	+1.0%	+3.6%
Brazil*	2 069	2 354	at	10/07	1 862	at	17/05	+12.4%	+10.8%
Russia*	688	747	at	04/07	572	at	01/01	+14.1%	+25.1%
At 3-10-10	)							Va	riations

\* MSCI index

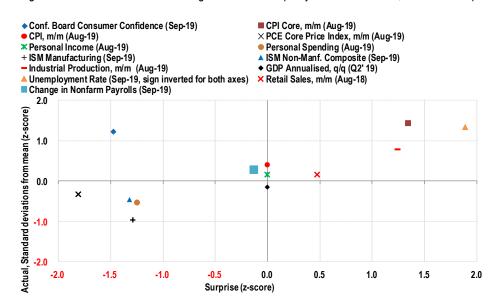




# **Pulse**

## United States: key data send conflicting signals

Although August industrial production and retail sales beat expectations, key data with respect to September have sent conflicting signals. Both the manufacturing and non-manufacturing ISM came in below expectations, creating a lot of nervousness in the run-up to the release of the all-important labour market data. They brought relief with 136.000 jobs having been added in September (versus a Bloomberg consensus of 145.000) and, in particular, an unemployment rate of 3.5%, which is well below the consensus of 3.7%. The labour market is of particular importance for household spending, even more so considering that the Conference Board consumer confidence index has also disappointed in September. The ambiguous signal coming from the recent data releases complicates the task of economic forecasters in assessing the pace of slowdown of the US economy. It is also a challenge for the Federal Reserve in deciding whether to ease policy further. In our view, the FOMC will proceed with further rate cuts.



Note: z-score is a score which indicates how many standard deviations an observation is from the mean:  $z=(x-\mu)/\sigma$ where observation,  $\mu$ : mean,  $\sigma$ : standard deviation. Ón the X-axis, corresponds at the last known surprise for each indictor represented on the graph,  $\mu$  and  $\sigma$ corresponds respectively to the mean and the standard deviation of the last 24 value for monthly data and the last 8 quarters for quarterly data. On the Y-axis, x corresponds a

t the last known value of indicator,  $\mu$  and  $\sigma$  corresponds respectively to the mean and the standard deviation for this indicator since 2000 (for China since 2011).

## Indicators preview

Important releases next week are the Caixin PMI in China, the Banque de France industrial sentiment index and, in the US, the sentiment index of the University of Michigan. In Japan, attention will focus on the leading indicator, the Eco Watchers survey as well as machine orders. In the US we will have producer and consumer prices. Of particular importance is the publication of the minutes of the latest FOMC meeting, given the disagreement about the decision to cut the policy rate.

Date	Country/Region	Event	Period	Survey	Prior
10/07/2019	Japan	Leading indicator CI	Aug.		93.7
10/08/2019	China	PMI Composite (Caixin)	Sep.		51.6
10/08/2019	China	PMI Services (Caixin)	Sep.	52.0	52.1
10/08/2019	Germany	Industrial production CVS MoM	Aug.		-0.6%
10/08/2019	USA	NFIB Small Business Optimism	Sep.	102.5	103,1
10/08/2019	USA	PPI Ex Food and Energy MoM	Sep.	0.2%	0.3%
10/08/2019	Japan	CVS Eco watchers survey	Sep		42.8
10/09/2019	Japan	Machine orders y/y	Sep.		-37.0%
10/09/2019	France	Industrial sentiment index (Banque de France)	Sep.		99
10/09/2019	USA	Minutes of FOMC meeting	Sep.18		
10/09/2019	China	Total financing CNY	Sep.	1.8e+12	1.98e+12
10/10/2019	Japan	Core Machinery Orders MoM	Aug.		-6.6%
10/10/2019	Japan	Core Machinery Orders YoY	Aug.		0.3%
10/10/2019	Germany	Exports CVS MoM	Aug.		0.7%
10/10/2019	France	Industrial production MoM	Aug.		0.3%
10/10/2019	United Kingdom	GDP MoM	Aug.		0.3%
10/10/2019	USA	CPI MoM	Sep.	0.1%	0.1%
10/11/2019	Germany	CPI EU Harmonized MoM GM	Sep.	-	-0.1%
10/11/2019	USA	University of Michigan sentiment	Oct.	92.3	93.2

Source: Bloomberg, BNP Paribas



# **Economic scenario**

#### **UNITED STATES**

- Growth is slowing and this trend is expected to continue under the influence of corporate investment (slower profits growth, uncertainty) and housing (declining trend of affordability). Consumer spending should be more resilient. The trade dispute with China acts as an additional drag. Inflation is expected to decline, due to softer growth and weaker oil prices.
- We expect one more Fed Funds target rate cut of 25bp this year and two additional cuts in 2020.

#### **CHINA**

- Economic growth continues to slow and our GDP forecasts have been revised down since June. Industrial activity and exports have been hard hit by US tariff hikes. Domestic demand has also decelerated.
- The central bank is easing liquidity and credit conditions, though the reduction in financial-instability risks should remain a priority and banks seem to remain prudent. Fiscal policy is expansionary through increased infrastructure spending and a rising number of household/corporate tax cuts.
- In the short term, exports and private domestic investment should continue to decelerate. Tax measures should have some success in supporting consumer spending.

#### **EUROZONE**

- The economic slowdown is continuing in the eurozone, especially in Germany, due to notably international environment uncertainties and a slowdown of the Chinese economy. Activity in the manufacturing sector continues to decline but services still show resilience.
- Inflation is now expected to decrease while core CPI is hardly moving. The activity slowdown also implies that the pick-up in core inflation should be slower than expected until recently.
- Faced with an outlook of subdued inflation, the Governing Council has eased policy at its meeting on 12 September. This very accommodative environment will be maintained as long as inflation hasn't converged sufficiently, in a convincing and lasting way, towards the ECB's objective.

#### **FRANCE**

Growth is slowing although the economy shows resilience. Households' consumption should get a boost from the tax cuts and the jobs recovery but inflation reduces purchasing power gains. Business investment dynamics remain favourable. The global backdrop is less supportive. A slight rise in core inflation is appearing but remains to be confirmed.

#### **INTEREST RATES AND FX RATES**

- In the US, we expect the Fed to cut its official rate in December in reaction to a slowing economy, moderate inflation and heightened uncertainty. 2020 should see two more cuts. Treasury yields are to decline further in the coming months. Eventually, in the course of 2020 they should move up again in anticipation of a pick-up in growth.
- In the eurozone, the ECB's state-dependent forward guidance and the sluggishness of the inflation process imply that the very accommodative environment will remain in place for a long time. This will exert downward pressure on bond yields.
- No policy rate change expected in Japan.
- With the Fed in easing mode and given the very accommodative ECB policy, we expect little change in EUR/USD even though euro's fair value is quite higher than current pricing. The yen should strengthen on the back of stable BoJ policy and high market volatility.

	GI	GDP Growth			Inflation			
%	2018	2019 e	2020 e	2018	2019 e	2020 e		
Advanced	2.2	1.6	1.0	2.1	1.4	1.3		
United-States	2.9	2.2	1.5	2.4	1.8	1.8		
Japan	0.8	1.2	0.2	1.0	0.6	0.3		
United-Kingdom	1.4	1.1	0.6	2.5	1.9	1.8		
Euro Area	1.9	1.1	0.7	1.8	1.1	0.8		
Germany	1.4	0.4	0.2	1.9	1.4	1.0		
France	1.7	1.2	1.0	2.1	1.2	1.0		
Italy	0.7	0.1	0.0	1.2	0.6	0.5		
Spain	2.6	2.2	1.6	1.7	0.8	0.7		
Emerging	4.4	3.8	4.2	4.7	4.8	4.5		
China	6.6	5.9	5.6	2.1	2.4	2.8		
India*	6.8	6.5	6.3	2.9	3.0	3.3		
Brazil	1.1	0.5	2.0	3.7	3.7	3.5		
Russia	2.3	1.2	2.0	2.9	4.8	3.8		

Source: BNP Paribas Group Economic Research (e: Estimates & forecasts)

<sup>\*</sup> Fiscal year from April 1st of year n to March 31st of year n+1

Intere	est rates, %	2019						
End of	period	Q1	Q2	Q3e	Q4e	2018	2019e	2020e
US	Fed Funds	2.50	2.50	2.00	1.75	2.50	1.75	1.25
	Libor 3m \$	2.60	2.32	1.90	1.70	2.81	1.70	1.25
	T-Notes 10y	2.42	2.00	1.35	1.00	2.69	1.00	1.50
<b>Ezone</b>	Deposit rate (%)	-0.40	-0.40	-0.50	-0.60	-0.40	-0.60	-0.60
	Bund 10y	-0.07	-0.32	-0.50	-0.80	0.25	-0.80	-0.50
	OAT 10y	0.26	-0.01	-0.20	-0.55	0.71	-0.55	-0.30
UK	Base rate	0.75	0.75	0.75	0.75	0.75	0.75	0.75
	Gilts 10y	1.00	0.84	0.75	0.55	1.27	0.55	0.75
Japan	BoJ Rate	-0.06	-0.08	-0.10	-0.10	-0.07	-0.10	-0.10
	JGB 10y	-0.09	-0.16	-0.30	-0.40	0.00	-0.40	-0.25

Source: BNP Paribas GlobalMarkets (e: Forecasts)

Exch	ange Rates	2019						
End of	period	Q1	Q2	Q3e	Q4e	2018	2019e	2020e
USD	EUR/USD	1.12	1.14	1.10	1.11	1.14	1.11	1.14
	USD/JPY	111	108	105	102	110	102	96
	GBP / USD	1.30	1.27	1.20	1.23	1.27	1.23	1.36
	USD / CHF	1.00	0.98	0.99	0.99	0.99	0.99	1.00
EUR	EUR / GBP	0.85	0.89	0.92	0.90	0.90	0.90	0.84
	EUR / CHF	1.12	1.11	1.09	1.10	1.13	1.10	1.14
	EUR/JPY	124	123	116	113	125	113	109

Source: BNP Paribas GlobalMarkets (e: Forecasts)



# **GROUP ECONOMIC RESEARCH**

William De Vijlder Chief Economist	+33 1 55 77 47 31	william.devijlder@bnpparibas.com
ADVANCED ECONOMIES AND STATISTICS		
Jean-Luc Proutat Head – United States, United Kingdom	+33 1 58 16 73 32	jeanluc.proutat@bnpparibas.com
Hélène Baudchon France – Labour markets	+33 1 58 16 03 63	helene.baudchon@bnpparibas.com
Louis Boisset European Central Bank watch, Euro area global view, Japan	+33 1 57 43 02 91	louis.boisset@bnpparibas.com
Frédérique Cerisier Euro area (European gouvernance and public finances), Spain, Portugal	+33 1 43 16 95 52	frederique.cerisier@bnpparibas.com
Catherine Stephan Nordic countries – World trade – Education, health, social conditions	+33 1 55 77 71 89	catherine.stephan@bnpparibas.com
Raymond Van Der Putten Germany, Netherlands, Austria, Switzerland – Energy, climate – Long-term projections	+33 1 42 98 53 99	raymond.vanderputten@bnpparibas.com
Tarik Rharrab Statistics	+33 1 43 16 95 56	tarik.rharrab@bnpparibas.com
BANKING ECONOMICS		
Laurent Quignon Head	+33 1 42 98 56 54	laurent.quignon@bnpparibas.com
Laure Baquero	+ 33 1 43 16 95 50	laure.baquero@bnpparibas.com
Céline Choulet	+33 1 43 16 95 54	celine.choulet@bnpparibas.com
Thomas Humblot	+ 33 1 40 14 30 77	thomas.humblot@bnpparibas.com
EMERGING ECONOMIES AND COUNTRY RISK		
François Faure Head	+33 1 42 98 79 82	francois.faure@bnpparibas.com
Christine Peltier Deputy Head – Greater China, Vietnam, South Africa	+33 1 42 98 56 27	christine.peltier@bnpparibas.com
Stéphane Alby Africa (French-speaking countries)	+33 1 42 98 02 04	stephane.alby@bnpparibas.com
Sylvain Bellefontaine Turkey, Ukraine, Central European countries	+33 1 42 98 26 77	sylvain.bellefontaine@bnpparibas.com
Sara Confalonieri Africa (Portuguese & English-speaking countries)	+33 1 42 98 43 86	sara.confalonieri@bnpparibas.com
Pascal Devaux Middle East, Balkan countries	+33 1 43 16 95 51	pascal.devaux@bnpparibas.com
Hélène Drouot Korea, Thailand, Philippines, Mexico, Andean countries	+33 1 42 98 33 00	helene.drouot@bnpparibas.com
Salim Hammad Latin America	+33 1 42 98 74 26	salim.hammad@bnpparibas.com
Johanna Melka India, South Asia, Russia, Kazakhstan, CIS	+33 1 58 16 05 84	johanna.melka@bnpparibas.com
CONTACT MEDIA		
Michel Bernardini	+33 1 42 98 05 71	michel.bernardini@bnpparibas.com



# **OUR PUBLICATIONS**



# **CONJONCTURE**

Structural or in news flow, two issues analysed in depth



# **EMERGING**

Analyses and forecasts for a selection of emerging economies



# **PERSPECTIVES**

Analyses and forecasts for the main countries, emerging or developed



# **ECOFLASH**

Data releases, major economic events. Our detailed views...



# **ECOWEEK**

Weekly economic news and much more...



In this monthly web TV, our economists make sense of economic news



# **ECOTY WEEK**

What is the main event this week? The answer is in your two minutes of economy

The information and opinions contained in this report have been obtained from, or are based on, public sources believed to be reliable, but no representation or warranty, express or implied, is made that such information is accurate, complete or up to date and it should not be relied upon as such. This report does not constitute an offer or solicitation to buy or sell any securities or other investment. It does not constitute investment advice, nor financial research or analysis. Information and opinions contained in the report are not to be relied upon as authoritative or taken in substitution for the exercise of judgement by any recipient; they are subject to change without notice and not intended to provide the sole basis of judgement by any recipient; they are subject to change without notice and not intended to provide the sole basis of my evaluation of the instruments discussed herein. Any reference to past performance should not be taken as an indication of future performance. To the fullest extent permitted by law, no BNP Paribas group company accepts any liability what soever (indigin in egilgence) for any direct or consequential loss arising from any use of or reliance on material contained in this report. All estimates and opinions included in this report are made as of the date of this report. Unless otherwise indicated in this report there is no intention to update this report. BNP Paribas SN and its affiliates (collectively "BNP Paribas") may make a market in, or may, as principal or agent, but or sell-securities of any issuer or person mentioned in this report or derivatives thereon. BNP Paribas may have a financial interestin any issuer or person mentioned in this report, including a long or short points in their securities and/or options, futures or other derivative instruments based thereon. Prices, yields and other similar information included in this report. BNP Paribas may be concluded in this report. BNP Paribas may, from time to included for information purposes. Numerous factors will aff The information and opinions contained in this report have been obtained from, or are based on, public sources believed to be to any person mentioned in this report. Any person mentioned in this report may have been provided with sections of this report prior to its publication in order to verify its factual accuracy.

BNP Paribas is incorporated in France with limited liability. Registered Office 16 Boulevard des Italiens, 75009 Paris. This report was produced by a BNP Paribas group company. This report is for the use of intended recipients and may not be reproduced (in whole or in part) or delivered or transmitted to any other person without the prior written consent of BNP Paribas. By accepting this document you agree to be bound by the foregoing limitations.

Certain countries within the European Economic Area

This report has been approved for publication in the United Kingdom by BNP Paribas London Branch. BNP Paribas London Branch is suthorised and supervised by the Autorité de Contrôle Prudentiel and authorised and subject to limited regulation by the Financial Services Authority. Details of the extent of our authorisation and regulation by the Financial Services Authority are available from us on request.

This report has been approved for publication in France by BNP Paribas SA, BNP Paribas SA is incorporated in France with Limited Liability and is authorised by the Autorité de Contrôle Prudentiel (ACP) and regulated by the Autorité des Marchés Financiers (AMF). Its head office is 16, boulevard des Italiens 75009 Paris, France.

This report is being distributed in Germany either by BNP Paribas London Branch or by BNP Paribas Niederlassung Frankfurt agn Main, a branch of BNP Paribas S.A. whose head office is in Paris, France. BNP Paribas S.A. — Niederlassung Frankfurt am Main, Europa Allea 12, 60327 Frankfurt is suthorised and supervised by the Autorité de Contrôle Prudentiel and it is authorised and subject to limited regulation by the Bundesanstalt für Finanzdienstleistungsaufsicht (BaFin).

and subject to limited regulation by the Bundesanstart typer inanzolensuersumgsaurscent (parent).

United States: This report is being distributed to US persons by BNP Paribas Securities Corp., or by a subsidiary or affiliate of BNP Paribas that is not registered as a US broker-dealer. BNP Paribas Securities Corp., a subsidiary of BNP Paribas, is a broker-dealer registered with the U.S. Securities and Exchange Commission and a member of the Financial Industry Regulatory. Authority and other principal exchanges. BNP Paribas Securities Corp., accepts responsibility for the content of a report prepared by another non-U.S. affiliate only when distributed to U.S. persons by BNP Paribas Securities Corp.

prepared by another non-U.S. affiliate only when distributed to U.S. persons by BNP Paribas Securities Corp. Japan: This report is being distributed in Japan by BNP Paribas Securities (Japan) Limited or by a subsidiary or affiliate of BNP Paribas not registered as a financial instruments firm in Japan, to certain financial institutions defined by article 17-3, item 1 of the Financial Instruments and Exchange Law Enforcement Order. BNP Paribas Securities (Japan) Limited is a financial instruments firm registered according to the Financial Instruments and Exchange Law of Japan and a member of the Japan Securities Dealers Association and the Financial Futures Association of Japan. BNP Paribas Securities (Japan) Limited accepts responsibility for the content of a report prepared by another non-Japan affiliate only when distributed to Japanese based firms by BNP Paribas Securities (Japan) Limited. Some of the foreign securities stated on this report are not disclosed according to the Financial Instruments and Exchange Law of Japan.

Hong Kong: This report is being distributed in Hong Kong by BNP Paribas Hong Kong Branch, a branch of BNP Paribas whose head office is in Paris, France. BNP Paribas Hong Kong Branch is registered as a Licensed Bankunder the Banking Ordinance and regulated by the Hong Kong Monetary Authority. BNP Paribas Hong Kong Branch is also a Registered Institution regulated by the Securities and Futures Commission for the conduct of Regulated Activity Types 1, 4 and 6 under the Securities and

Some or all the information reported in this document may already have been published on https://globalmarkets.bnpparibas.com

@ BNP Parihas (2015). All rights reserved.

© BNP Paribas (2015). All rights reserved. Prepared by Economic Research - BNP PARIBAS

Registered Office: 16 boulevard des Italiens - 75009 PARIS

Tel: +33 (0) 1.42.98.12.34 - Internet:

www.group.bnpparibas.com

Publisher: Jean Lemierre. Editor: William De Vijlder



POUR RECEVOIR NOS PUBLICATIONS

**VOUS POUVEZ VOUS ABONNER SUR** 

NOTRE SITE ONGLET ABONNEMENT

http://economic-research.bnpparibas.com

NOUS SUIVRE SUR LINKEDIN

